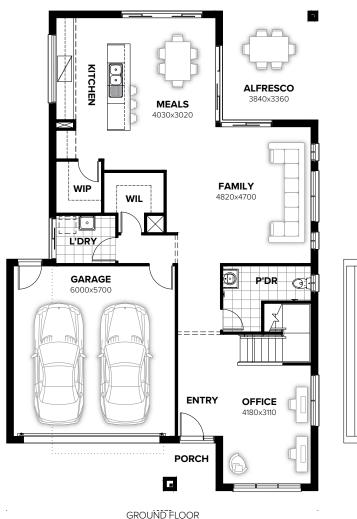
△4

🔔 2.5







FIRST FLOOR

FLOORPLAN OPTIONS

We personalise our floorplans.

Talk to us about our huge range of ready-to-go design options or simply visit www.burbank.com.au/south-australia for more details.

Facades available:		
Cambridge, Coventry, Halifax, Yorke		
Northampton, Oxford, Westminster		
Overall home width	10.97m	
Overall home length	16.91m	

Residence	257.2m ²	27.7sq
Garage	37.4m ²	4.0sq
Porch	3.1m ²	0.3sq
Alfresco	12.9m ²	1.4sq
Total	310.6m ²	33.4sq

Listed details based on Coventry facade floorplan (illustrated)

Fits min lot width Fits min lot depth 13.0m 27.0m

∠ 4





OPTION K1

Provide 'L' shaped Kitchen Option with

2no. 450mm base cupboards,

2no. 800mm base cupboards,

1no. 700mm base cupboard,

1no. 600mm base cupboard,

1no. 900mm x 900mm corner base cupboard,

1no. 900mm under bench oven with 900mm hotplate and retractable rangehood concealed within 900mm overhead cupboard,

1no. laminated DW provision,

1no. 300mm base cupboard,

1no. laminated MW provision with pot drawer below,

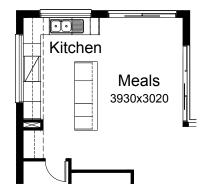
1no. 450mm drawers.

2no. 600mm overhead cupboards,

2no. 700mm overhead cupboards,

1no. AFW0518 aluminium fixed window.

Relocate existing AFW0524 aluminium fixed window to Kitchen by 120mm to suit. Provide additional 1no. ASD2124 aluminium sliding door to Meals in lieu of standard. Additional tiled splash back and bench top to suit.



OPTION LD1

Provide Laundry Option by relocating 1no. 720mm

hinged door and extend Laundry

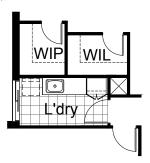
Provide 1no. 700mm laminated Linen cupboard with

2no. 350mm doors,

1no. 700mm base cupboard,

1no. 800mm base cupboard,

additional tiled splash back and bench top to suit.



OPTION ENS1

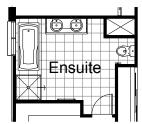
Provide Ensuite Option with

2no. basins to vanity unit,

1no. 1675mm bath with tiled hob,

1no. 900mm x 900mm tiled shower base in lieu of standard

1no. ASW1212 aluminium sliding window in lieu of standard.



OPTION K2

Provide 'U' shaped Kitchen with

1no. AFW0518 aluminium fixed window,

4no. 600mm overhead cupboards,

1no. 800mm base cupboard,

2no. 450mm base cupboards,

1no. 900mm x 900mm corner base cupboard,

2no. 900mm base cupboards,

1no. 800mm blind base carcass with 1no. 350mm door,

1no. laminated DW provision,

1no. laminated MW provision with pot drawer below,

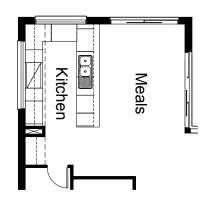
1no. 450mm drawers,

1no. 900mm underbench oven,

1no. 900mm hotplate

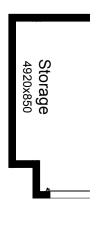
1no. retractable rangehood concealed within 900mm overhead carcass

Additional tiled splashback and benchtop to suit.



OPTION G1

Provide extension to Garage to create additional Storage area. Increases area by 4.59m². Increases width by 850mm.



Fits min lot width Fits min lot depth

13.0m 27.0m

△4

<u></u> 2.5



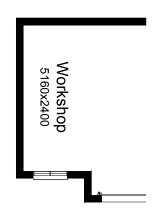
OPTION G2

Provide extension to Garage to create Workshop area including

1no. AAWF1812 aluminium feature awning window.

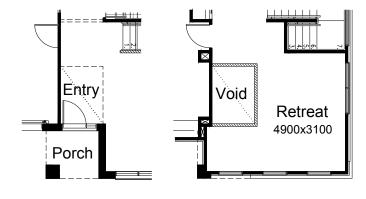
Increases width by 2400mm.

Increases area by 13.54m².



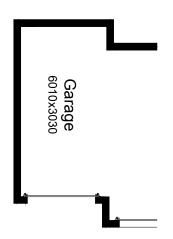
OPTION IP1

Provide Void area above Entry including 1020(h) plaster wall balustrade to Retreat.



OPTION G3

Provide triple car Garage including Additional roller door to front. Increases area by 20.51m². Increases width by 3120mm.



OPTION IP2

Provide Laundry Chute in lieu of ground and first floor voids.

